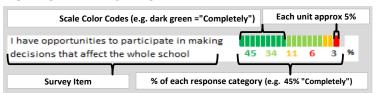
HOW TO READ THIS REPORT



RABY HS

MEASURE SCORES

- Scores are calculated by aggregating the response items in that measure, giving more weight to those reponse items that are harder to agree with.
- Because schools are compared to other schools in the district, performance may be labeled "weak" despite having a majority of positive responses to individual items.

SCORE SCALE 80-100 VERY STRONG 60-79 STRONG 40-59 NEUTRAL 20-39 WEAK

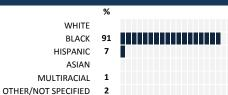
0-19 VERY WEAK

RESPONSE RATE

My School's Response Rate 39%

- Results not reported for schools with a response rate less than 30%.
- Response rate estimated by dividing the school's April 2015 enrollment by total number of children parents report having at the school.

SURVEYED PARENT RACE



SCHOOL RECOMMENDATION

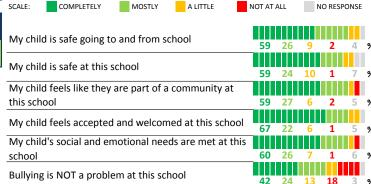
How likely are parents to recommend this school, on a scale of 1 to 10?

My School's Average Score

8.3

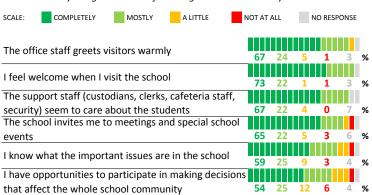
SCHOOL SAFETY





SCHOOL COMMUNITY

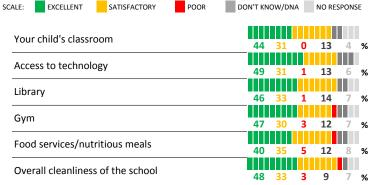




QUALITY OF FACILITIES

My School's Score	63	STRONG
-------------------	----	--------

How would you rate the quality of the following facilities at your school?



PARENT-TEACHER PARTNERSHIP

My School's Score	76	STRONG

•								
How much do you agree with the following statements about your child's								
teacher?								
SCALE: COMPLETELY MOSTLY A LITTLE	NOT AT A	NOT AT ALL NO RESPONSE						
The teacher(s) respects me								
		17	3	0	2	%		
The teacher(s) does his or her best to help my child								
learn	75	18	3	0	4	%		
The teacher(s) always has my child's best interest in								
mind	73	19	3	1	5	%		
I am comfortable sharing my concerns with this								
teacher(s)	73	19	4	1	4	%		
My child can learn a lot from this teacher(s)				Ш		ı '		
		21	3	0	4	%		
My child will be more successful as an adult because								
of this teacher(s)	61	31	3	1	4	%		
The teacher(s) let me know what they are working								
on in class	58	27	7	4	4	%		
The teacher(s) contacts me personally to discuss my						1		
child (strengths, weaknesses)	63	22	7	5	4	%		
The teacher(s) provides suggestions for how to						Ι.		

ADDITIONAL ITEMS

SCALE:	COMPLETELY	MOSTLY	A LI	TTLE	NOT /	AT ALL		NO RES	PONS	E
•									_	
I'm happy with my child's summer learning								ш		
opportu	ınities.				58	31	5	3	4	%
I feel like grading practices in this school are fair										
				58	31	7	1	4	%	
The children at this school respect the school staff				f						
				52	35	8	1	4	%	
School ID -	610334	Netwo	ork - O	S4						



support my child in school

22